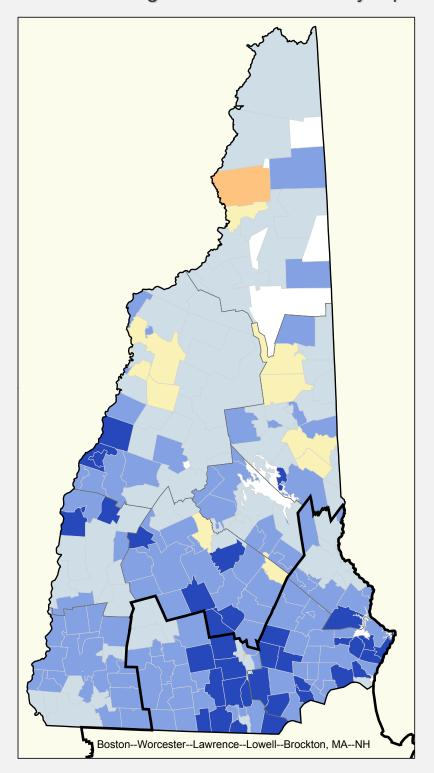
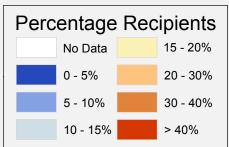
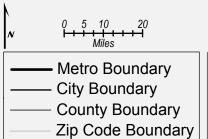
New Hampshire

EITC Recipients as a Percentage of Total Returns by Zip Code, TY 2001







Percentage Recipients			
Large City	Large Suburb	Small Metro	Rural
N/A	7.2%	N/A	9.9%