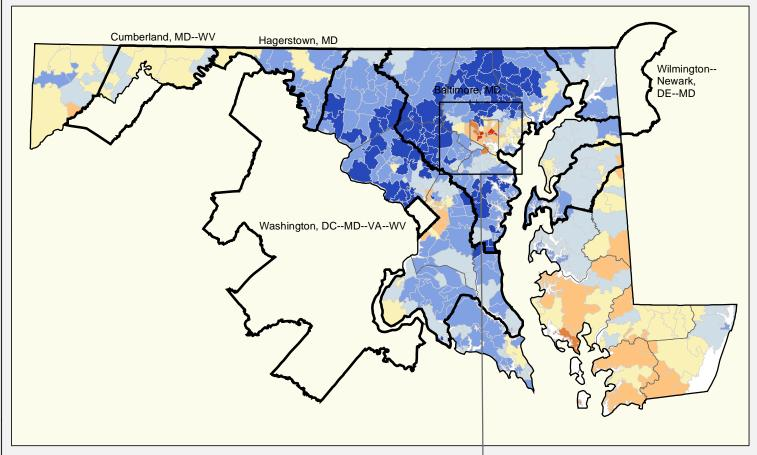
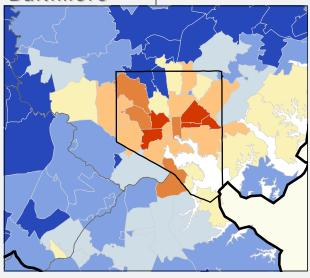
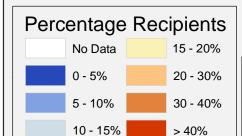
Maryland

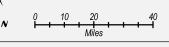
EITC Recipients as a Percentage of Total Returns by Zip Code, TY 2001











—— Metro Boundary
—— City Boundary
County Boundary
Zip Code Boundary

Percentage Recipients				
Large City	Large Suburb	Small Metro	Rural	
27.5%	9.8%	13.2%	15.2%	